

Installation Instructions

Installation Instructions



KTM DUKE 2011 ONWARDS

Product Reference - 10812

Kit Contents

(A) 1 x Tail Light Surround (G) 2 x M6-25 Button Heads

(B) 1 x Undertray (H) 2 x Plastic Screws

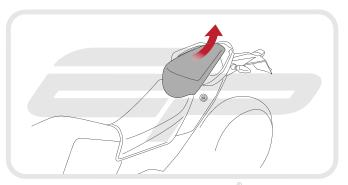
① 1 x Reflector Bracket ② 2 x M5 Panel Fasteners (Only required for U.S Version)

(E) 1 x Reflector (K) 2 x M5-15 Button Heads (Only required for U.S Version)

© 2 x Spacers © 2 x M5 Washers (Only required for U.S Version)

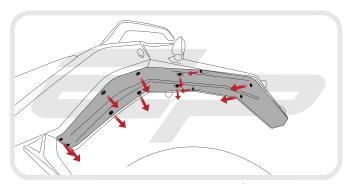






PERFORMANCE

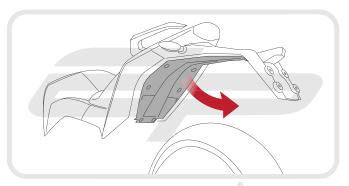








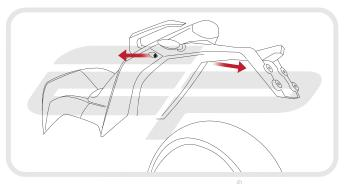






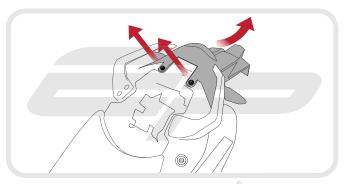






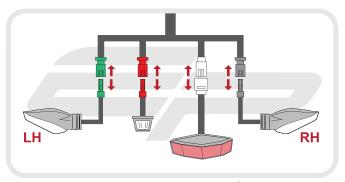








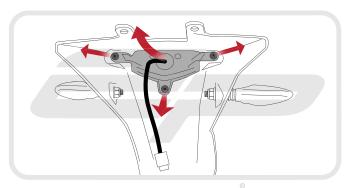






Installation Instructions

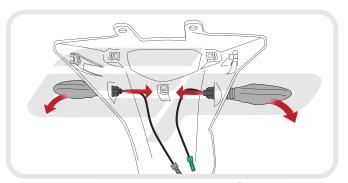








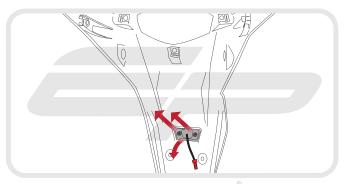






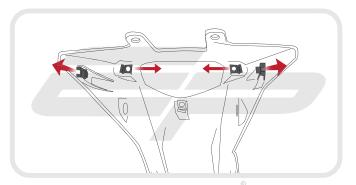






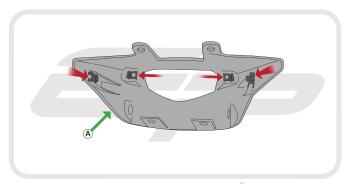






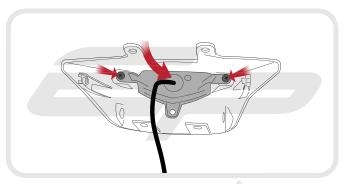






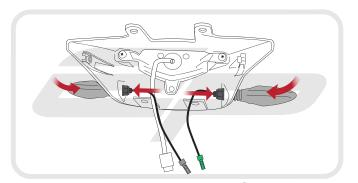






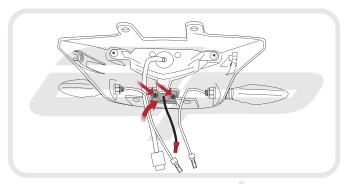






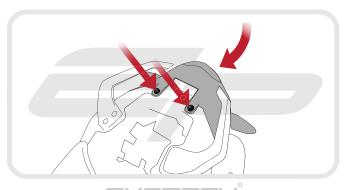




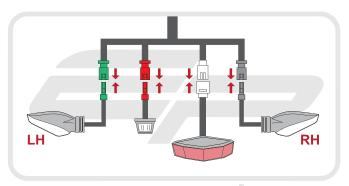






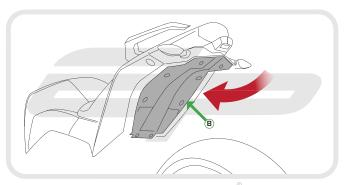






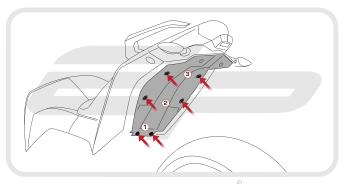






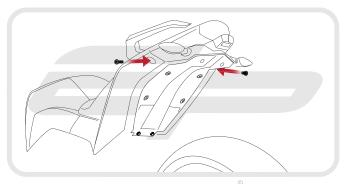








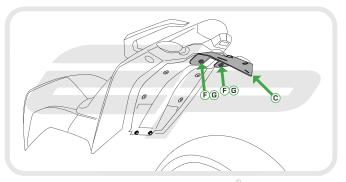
















www.evotech-performance.com